

Table of Contents

		Page:
I.	Introduction	3
II.	Methodology	4
III.	Findings	5-14
	Table 1. Survey Completion and Total Apprentices	5
	Table 2. Apprentices by Gender	6
	Table 3. Apprentices by Ethnicity	7
	Table 4. Apprentices by Race	8
	Table 5. Apprentices by National Origin	9
	Table 6. Apprenticeship Programs by Union Affiliation	10
	Table 7. Apprentices by Union Affiliation	11
	Table 8. Apprentices by Trade	12
	Table 9. Apprenticeship Programs by Trade	13
	Table 10. Apprenticeship Programs – Length of Program	14
IV.	Appendix A – Apprenticeship Program Reporting Form	15-18
V.	Appendix B – State Construction Minority and Female Building Trades Act	19-20
VI.	Appendix C – Illinois Labor Force Demographics	21

Introduction

The State Construction Minority and Female Building Trades Act (30 ILCS 577), created by Public Act 96-0037, requires the Illinois Department of Labor (Department) to collect data regarding the race, gender, ethnicity and national origin of apprentices in the construction industry throughout Illinois. In addition, the Department is responsible for publishing and posting on its website an annual report summarizing its findings by March 1st of each year.

This report provides a compilation and summary of the data submitted to the Department by building trades apprenticeship programs in Illinois. In the construction industry alone, nearly 200 construction apprenticeship programs in Illinois prepare individuals for employment in the following trades: carpenter, electrician, plumber/pipefitter, laborer, iron worker, bricklayer, operating engineer, sheet metal worker, painter, elevator constructor, roofer, boilermaker, cement mason, sprinkler fitter, glazier, truck driver and landscaper. These programs vary in length from one to seven and one-half years and serve residents of all 102 counties, with the majority serving Northern Illinois counties.

In order to inform construction apprenticeship programs in Illinois of the new reporting requirements specified in the Act, the Department sent a mailing to 212 Illinois construction apprenticeship programs registered with the United States Department of Labor's (US DOL) Office of Apprenticeship. The Department also reached out to numerous statewide business and contractor associations and other state agencies to ask them to communicate the reporting requirements of the Act. In response to the Department's mailing, 182 apprenticeship programs submitted reports to the Department.

As required in Section 35-10 of the Act, the Department promulgated administrative rules outlining the procedures for the submission of demographic information by construction apprenticeship programs. The Department's emergency rulemaking is in effect until April 19, 2010. Currently, the Department is working with the Joint Committee on Administrative Rules (JCAR) and the Secretary of State Index Department in order to adopt our proposed (permanent) administrative rules. The proposed administrative rules can be found at the Department's website: http://www.state.il.us/agency/idol/Laws/Law577.htm.

The Department would like to recognize and express special thanks to Professor Robert Bruno and Rachel Hewitt from the University of Illinois – School of Labor and Employment Relations for their collaboration on this report; as well as to the 182 construction apprenticeship programs that responded to the Department's reporting form.

Methodology

Prior to Public Act 96-0037, the Department was not required or authorized to collect any information on apprenticeship programs in Illinois. To begin compiling the data required under this new Act, the Department obtained contact information for 212 Illinois construction apprenticeship programs from the US DOL Office of Apprenticeship, which registers and certifies apprenticeship programs throughout the nation. The Department mailed information on the new reporting requirements, along with a copy of the Apprenticeship Program Reporting Form, to all program contacts on the US DOL list and requested that the form be completed and returned to the Department by January 15, 2010.

Because the US DOL information did not include construction apprenticeship programs in Illinois that are not required to register with the US DOL Office of Apprenticeship, the Department reached out to numerous statewide business and contractor associations and other state agencies to ask them to communicate the reporting requirements of the Act. In addition, the Department posted an electronic version of the Apprenticeship Program Reporting Form on its website at http://www.state.il.us/agency/idol/Laws/Law577.htm.

In order to provide clarification for program coordinators completing Apprenticeship Reporting Forms, as well as to maintain consistency with the US DOL Office of Apprenticeship's registration requirements, the Department used the US DOL Office of Apprenticeship's definitions for the following terms:

- Race: American Indian or Alaska Native; Asian; Black or African American; White; Native Hawaiian or other Pacific Islander; or Unknown
- **Gender:** Male or Female
- Ethnicity: Hispanic or Latino; not Hispanic or Latino; or Unknown
- National Origin* (country of birth): United States of America; Other; or Unknown

^{*}The US DOL Office of Apprenticeship does not request information on the national origin of apprentices registered with their program, therefore, this definition was created by the Department based on review of US Census reporting.

Findings

Table 1. Survey Completion and Total Apprentices	
Number of USDOL Registered Apprenticeship Programs in Illinois	212
Surveys Received	182
Number of Total Apprentices Reported in Surveys	16,969

Table 2. Total Number of Apprentices by Gender						
	Male Female Total					
Number of Apprentices 16,415 554 16,969						
% of Total 97% 3% 100%						

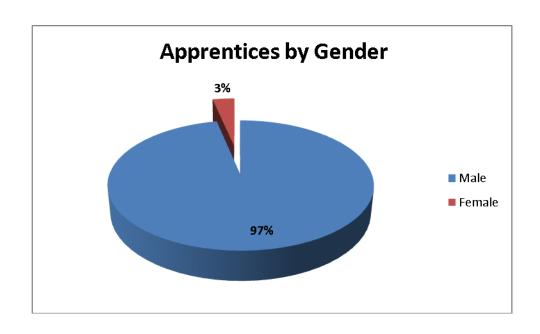
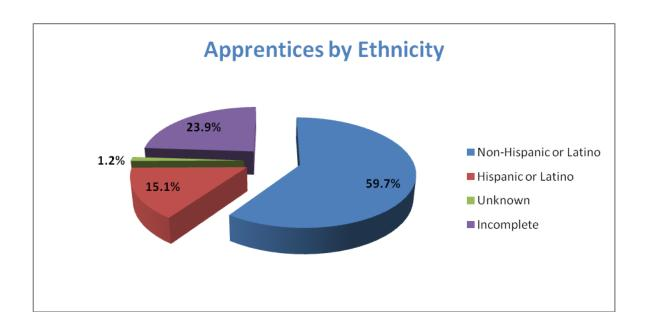


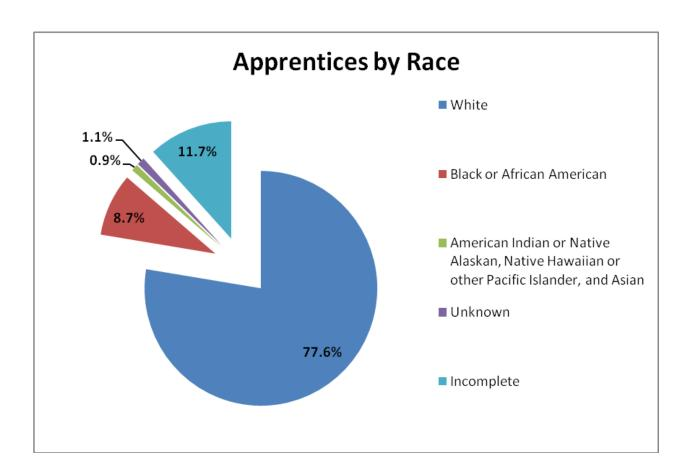
Table 3. Total Number of Apprentices by Ethnicity							
Non- Hispanic Hispanic or or Latino Latino Unknown ¹ Incomplete ² Total							
Number of Apprentices	10,135	2,567	209	4,058	16,969		
% of Total	59.7%	15.1%	1.2%	23.9%	100%		



Survey listed response as Unknown for this category.

² Survey did not indicate a response for this category.

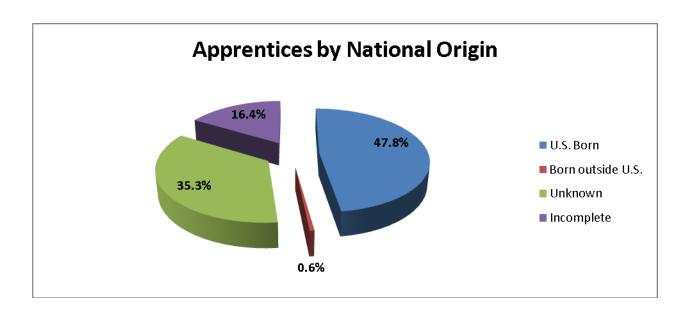
Table 4. Total Number of Apprentices by Race								
	White	Black or African American	Asian	American Indian or Native Alaskan	Native Hawaiian or other Pacific Islander	Unknown ¹	Incomplete ²	Total
Number of Apprentices	13,169	1,468	85	64	11	182	1,990	16,969
% of Total	77.6%	8.7%	0.5%	0.4%	0.1%	1.1%	11.7%	100.00%



 $^{^{\}mbox{\scriptsize 1}}$ Survey listed response as Unknown for this category.

² Survey did not indicate a response for this category.

Table 5. Total Number of Apprentices by National Origin ³								
	U.S. Born Born outside U.S. Unknown ¹ Incomplete ² Total							
Number of Apprentices	8,104	100	5,983	2,782	16,969			
% of Total 47.8% 0.6% 35.3% 16.4% 100.00%								

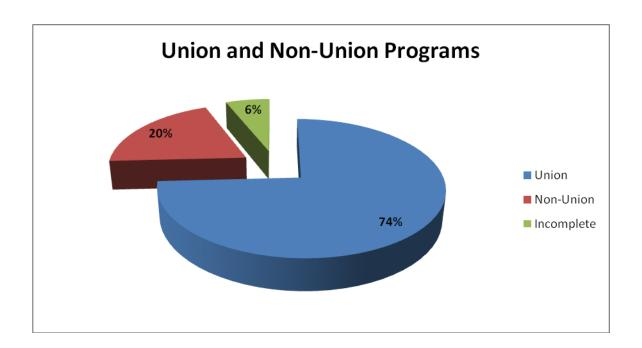


¹ Survey listed response as Unknown for this category.

² Survey did not indicate a response for this category.

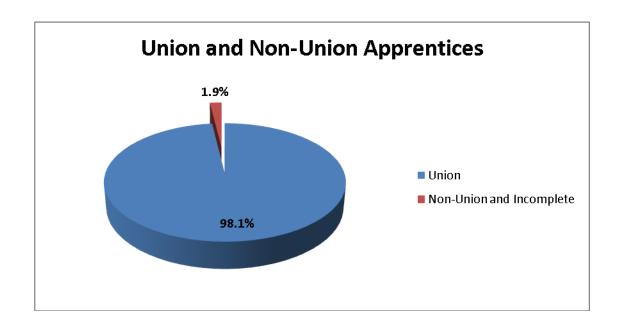
The US DOL Office of Apprenticeship does not request information on the national origin of apprentices registered with their program, therefore, this definition was created by the Department based on review of US Census reporting.

Table 6. Total Number of Programs by Union Affiliation								
Union Non-Union Incomplete ² Total								
Number of Programs 135 36 11 182								
% of Total 74% 20% 6% 100%								



Survey did not indicate a response for this category.

Table 7. Total Number of Apprentices by Union Affiliation									
	Union Non-Union Incomplete ² Total								
Number of Apprentices 16,644 296 29 16,969									
% of Total 98.1% 1.7% 0.2% 100%									



² Survey did not indicate a response for this category.

Table 8. Apprentices by Trade					
Trade	Apprentices by Trade	% of Total			
Carpenter	4,287	25.26%			
Electrician	2,741	16.15%			
Plumber/Pipefitter	2,640	15.56%			
Laborer	1,144	6.74%			
Iron Worker	908	5.35%			
Bricklayer	793	4.67%			
Operating Engineer	689	4.06%			
Sheet Metal	657	3.87%			
Painter	558	3.29%			
Elevator Constructor	534	3.15%			
Roofer	520	3.06%			
Multiple	448	2.64%			
Boilermaker	358	2.11%			
Cement Mason	309	1.82%			
Sprinkler Fitter	273	1.61%			
Glazier	62	0.37%			
Truck Driver	23	0.14%			
HVAC	9	0.05%			
Landscaper	2	0.01%			
Incomplete	14	0.08%			
TOTAL	16,969	100%			

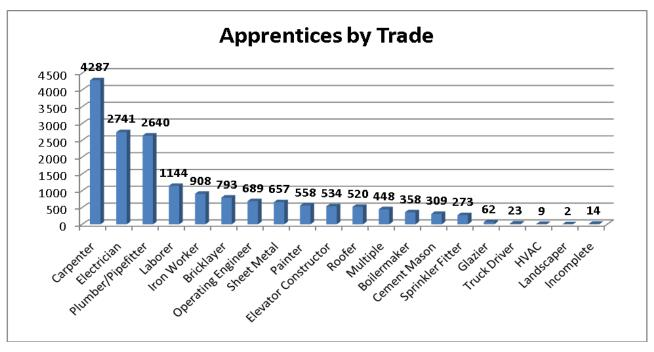


Table 9. Apprenticeship Programs by Trade				
Trade	Apprenticeship Programs by Trade	% of Total		
Electrician	37	20.3%		
Plumber/Pipefitter	23	12.6%		
Roofer	14	7.7%		
Iron Worker	12	6.6%		
Bricklayer	11	6.0%		
Multiple	11	6.0%		
Operating Engineer	11	6.0%		
Sheet Metal	10	5.5%		
Cement Mason	9	4.9%		
Carpenter	8	4.4%		
Painter	6	3.3%		
HVAC	4	2.2%		
Truck Driver	4	2.2%		
Boilermaker	3	1.6%		
Glazier	3	1.6%		
Landscaper	3	1.6%		
Elevator Constructor	2	1.1%		
Laborer	2	1.1%		
Sprinkler Fitter	2	1.1%		
Incomplete	7	3.8%		
TOTAL	182	100%		

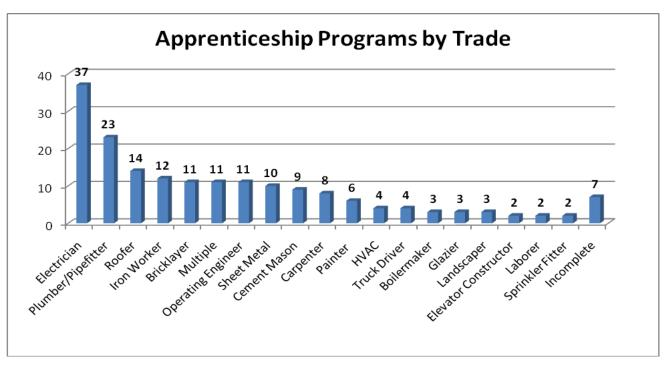


Table 10. Apprenticeship Programs - Length of Program	
	Years
Average Program Length	3.8
Shortest Program Length	1
Longest Program Length	7.6

APPENDIX A - Apprenticeship Program Reporting Form, Page 1



2009

Illinois Department of Labor

State Construction Minority and Female Building Trades Act Apprenticeship Program Reporting Form (30 ILCS 577)

Official Name of Apprent	iceship Program:				
Labor Organization/Cont					
with which this program	is affiliated:		/if	applicable)	=
What trade(s) does your	program cover?		,,,	аррисавіс	
Length of Program:	years	-	months		
ls your program affiliated w	vith a union?	☐ Yes	□ No		
s your program registered of Labor's Bureau of Appre	with the U.S. Department enticeship and Training?:	☐ Yes	□No		
On page 3 of this fo	rm, please identify the Illinois	e counties co	overed by you	ır annrenticeshin	program
On page 3 of this to				л арргенисезтр	program.
	Contact	mormati	on		
Name:					
Title:					
Address:					
City:	State:	Zip:		County:	2
Phone:	Email:				
	tion apprenticeship programs f Labor by <u>January 15, 2010</u> Illinois Depa Conciliation and Med Attn: Pa	. This form rtment of La	may be subm abor ion Manage	nitted by mail, fac	
	Fax: 21	, Illinois 627 17-782-171 7-782-0596	701 0		
	www.state.il.us/agen	cy/idol/laws	s/law5//.htm	n	Page 1 of

<u>APPENDIX A – Apprenticeship Program Reporting Form, Page 2</u>

Total number of apprentices participating in the prog	
Please indicate the number of apprentices which fit in the total of each category equals the total number standard	
Male: Female:	
Terraic.	
Ethnicity	
Hispanic or Latino: Not Hispanic or Latino:	Unknown:
Race	
American Indian or Alaska Native:	Asian:
Black or African American:	White:
Native Hawaiian or other Pacific Islander:	Unknown:
National Origin (country of birth)	
	Unknown:
Strict States of Afficient.	
Verification	Statement
On habelf of	
On behalf of,(name of	of apprenticeship program)
l,	certify that all information reported herein is true
(name of individual) and accurate to the best of my knowledge and belie	ıf.
Signature:	
Tiller	Date:
Title:	

<u>APPENDIX A – Apprenticeship Program Reporting Form, Page 3</u>

All Counties		Adams County		Alexander County		Bond County
Boone Coun	ty	Brown County		Bureau County		Calhoun County
Carroll Coun	ty 🗆	Cass County		Champaign County		Christian County
Clark County		Clay County		Clinton County		Coles County
Cook County		Crawford County		Cumberland County		DeKalb County
DeWitt Coun	ty 🗆	Douglas County		DuPage County		Edgar County
Edwards Cou	unty	Effingham County		Fayette County		Ford County
Franklin Cou	nty 🗆	Fulton County		Gallatin County		Greene County
Grundy Cour	nty	Hamilton County		Hancock County		Hardin County
☐ Henderson C	County	Henry County		Iroquois County		Jackson County
Jasper Coun	ty	Jefferson County		Jersey County		JoDaviess County
Johnson Cou	ınty	Kane County		Kankakee County		Kendall County
☐ Knox County		Lake County		LaSalle County		Lawrence County
Lee County		Livingston County		Logan County		McDonough County
McHenry Co	unty	McLean County		Macon County		Macoupin County
Madison Cou	ınty 🗆	Marion County		Marshall County		Mason County
Massac Cou	nty	Menard County		Mercer County		Monroe County
Montgomery	County	Morgan County		Moultrie County		Ogle County
Peoria Coun	ty	Perry County		Piatt County		Pike County
Pope County		Pulaski County		Putnam County		Randolf County
Richland Cou	unty	Rock Island County		St. Clair County		Saline County
☐ Sangamon C	ounty 🗆	Schuyler County		Scott County		Shelby County
Stark County		Stephenson County		Tazewell County		Union County
	ounty 🗀	Wabash County		Warren County		Washington County
☐ Vermillion Co		White County		Whiteside County		Will County
☐ Vermillion Co☐ Wayne Coun	ty		_		1	

APPENDIX A – Apprenticeship Program Reporting Form, Page 4

Instructions Apprenticeship Reporting Form

Electronic Submissions:

- 1. This apprenticeship form may be filled out online and saved to your local PC as a PDF Document.
 - Type your name in the "signature" line.
 - Please ensure that you check the electronics submission box.
 - To save select "FILE", then select "SAVE AS". Save the form under any name.

 Please note: remember what folder and under what name you saved the document so you can attach to the email.
 - You can then send the form from your email account.
 - √ Open a new message.
 - √ Attach the document.
 - √ Send to Pamela.Oller@illinois.gov
- 2. Please print a copy of the PDF apprenticeship form for your records.

Mail submission:

1. Mail submissions should be signed and mailed to:

Illinois Department of Labor Conciliation and Mediation Division Manager Attn: Pamela Oller 1 W. Old State Capitol Plaza 3rd Floor Springfield, Illinois 62701

APPENDIX B - State Construction Minority and Female Building Trades Act

FINANCE

(30 ILCS 577/) State Construction Minority and Female Building Trades Act.

(30 ILCS 577/Art. 35)

Article 35.

(Source: P.A. 96-37, eff. 7-13-09.)

(30 ILCS 577/35-1)

Sec. 35-1. Short title. This Article may be cited as the State Construction Minority and Female Building Trades Act.

(Source: P.A. 96-37, eff. 7-13-09.)

(30 ILCS 577/35-5)

Sec. 35-5. Definitions. For the purposes of this Article:

"Under-represented minority" means African-American, Hispanic, and Asian-American as those terms are defined in the Business Enterprise for Minorities, Females, and Persons with Disabilities Act.

"Construction" means any constructing, altering, reconstructing, repairing, rehabilitating, refinishing, refurbishing, remodeling, remediating, renovating, custom fabricating, maintenance, landscaping, improving, wrecking, painting, decorating, demolishing, and adding to or subtracting from any building, structure, highway, roadway, street, bridge, alley, sewer, ditch, sewage disposal plant, water works, parking facility, railroad, excavation or other structure, project, development, real property or improvement, or to do any part thereof, whether or not the performance of the work herein described involves the addition to, or fabrication into, any structure, project, development, real property or improvement herein described of any material or article of merchandise. Construction shall also include moving construction related materials on the job site to or from the job site. (Source: P.A. 96-37, eff. 7-13-09.)

(30 ILCS 577/35-10)

Sec. 35-10. Apprenticeship reports. Each labor organization and other entity in Illinois with one or more apprenticeship programs for construction trades, whether or not recognized and certified by the United States Department of Labor, Bureau of Apprenticeship and Training, must report to the Illinois Department of Labor the information required to be reported to the Bureau of Apprenticeship and Training by labor organizations with recognized and certified apprenticeship programs that lists the race, gender, ethnicity, and national origin of apprentices in that labor organization or entity. The information must be submitted to the Illinois Department of Labor as provided by rules adopted by the Department. For labor organizations with recognized and certified apprentice programs, the reporting requirement of this Section may be met by providing the Illinois Department of Labor, on a schedule adopted by the Department by rule, copies of the reports submitted to the Bureau of Apprenticeship and Training.

(Source: P.A. 96-37, eff. 7-13-09.)

(30 ILCS 577/35-15)

Sec. 35-15. Compilation of building trade data. By March 1 of each year, the Illinois Department of Labor shall publish and make available on its official website a report compiling and summarizing demographic trends in the State's building trades apprenticeship programs, with particular attention to race, gender, ethnicity, and national origin of apprentices in labor organizations and other entities in Illinois based on the information submitted to the Department under Section 35-10.

(Source: P.A. 96-37, eff. 7-13-09.)

APPENDIX B - State Construction Minority and Female Building Trades Act (continued)

(30 ILCS 577/35-20)

Sec. 35-20. Construction employment initiative.

- (a) Each fiscal year, the Department of Commerce and Economic Opportunity shall identify construction projects that are:
 - (1) funded by the State or the American Recovery and

Reinvestment Act or funded in part by the State and in part by the American Recovery and Reinvestment Act:

(2) equal to or greater than \$5,000,000 in total value; and

(3) located in or within 5 miles of Cook County,

Aurora, Elgin, Joliet, Kankakee, Peoria, Decatur, Champaign-Urbana, Springfield, East St. Louis, Rockford, Waukegan, or Cairo.

In addition, the Director of Commerce and Economic Opportunity may designate any other construction project as a construction employment initiative project if the local available workforce is sufficient to meet the goals of this Section.

- (b) Not less than 20% of the total apprenticeship hours performed on projects identified pursuant to subsection (a) is established as a goal of those projects to be completed by members of minority groups currently under-represented in skilled building trades.
- (c) Not less than 10% of the total apprenticeship hours performed on projects identified pursuant to subsection (a) is established as a goal of those projects to be performed by women. A woman who is also a member of a minority group shall be designated to one category or the other by the Department of Commerce and Economic Opportunity for purposes of this subsection and subsection (b).
- (d) An advisory committee for the purposes of this

Section is established as follows:

- (1) Eight members appointed 2 each by the President and Minority Leader of the Senate and the Speaker and Minority Leader of the House of Representatives.
 - (2) The Director of Commerce and Economic Opportunity, or his or her designee.
 - (3) The Illinois Secretary of Transportation, or his or her designee.
 - (4) The executive director of the Capital Development Board, or his or her designee.
 - (5) Three members representing building trades labor organizations, appointed by the Governor.
 - (6) One member representing vertical construction, appointed by the Governor.
 - (7) One member representing road builders, appointed by the Governor.
- (8) One member representing an association of

African-American owned construction companies, appointed by the Governor.

(9) One member representing an association of Latino

owned construction companies, appointed by the Governor.

- (10) One member representing an association of women
- in the building trades, appointed by the Governor.
- (11) One member representing an association of

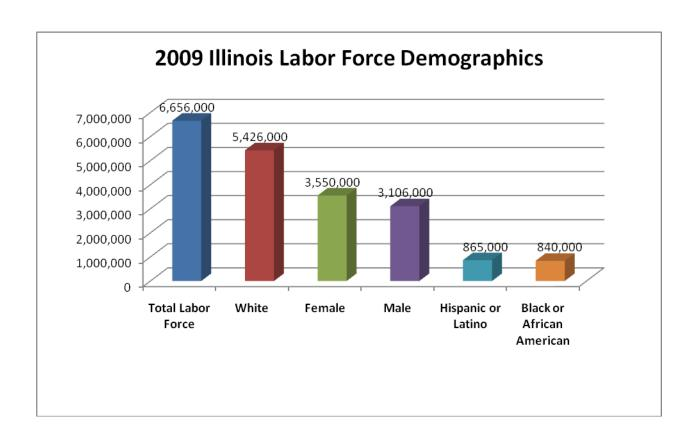
female-owned construction companies, appointed by the Governor.

The Department of Commerce and Economic Opportunity shall provide administrative support staff for the advisory committee.

(Source: P.A. 96-37, eff. 7-13-09.)

APPENDIX C – Illinois Labor Force Demographics

2009 Illinois Labor Force Demographics ⁴						
Gender	Labor Force	% of Total Labor Force				
Female	3,550,000	53%				
Male	3,106,000	47%				
Race/Ethnicity ⁶						
White	5,426,000	82%				
Hispanic or Latino	865,000	13%				
Black or African American	840,000	13%				



This information was obtained from the Illinois Department of Employment Security (IDES) and reflects the annual averages and demographic composition of the Illinois labor force.

The number of individuals in the workforce includes those people in Illinois who are eligible to be part of the workforce, regardless of whether or not they are working.

⁶ The "Total Labor Force" does not equal the combined totals for White, Hispanic or Latino, and Black or African American, as there may be individuals who are of Hispanic or Latino ethnicity that are also of White, Black or African American race. Additionally, the totals above may include other races that are not listed above.