ANNUAL NURSE AGENCY LICENSING ACT REPORT

June 1, 2023 – May 31, 2024

Nurse Agency Licensing Act Unit www.Labor.Illinois.gov | DOL.NurseAgency@illinois.gov



ILLINOIS DEPARTMENT OF LABOR



JB Pritzker Governor

Jane R. Flanagan Director

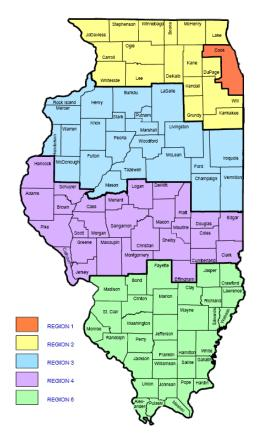
Executive Summary

The Illinois Nurse Agency Licensing Act requires licensed nurse agencies in the State to submit a quarterly report to the Illinois Department of Labor that contains the following information:

- 1. A list of the average amount charged to the health care facility for each individual employee category.
- 2. A list of the average amount paid by the agency to employees in each individual employee category.
- 3. A list of the average amount of labor-related costs paid by the agency for each employee category, including payroll taxes, workers' compensation insurance, professional liability coverage, credentialing and testing, and other employee related costs.

225 ILCS 510/14(h).

Pursuant to that same section, the Department is then required to annually publish, by county in which the work was performed, "the average amount charged to the health care facilities by nurse agencies for each individual worker category and the average amount paid by the agency to each individual worker category." 225 ILCS 510/14 (h), (i). In 2023, the department published a report that contained only one quarter of information due to the effective date of the Act. The following is the Department's second annual report summarizing the data in this quarterly nurse agency reporting, but it is the first report with an entire year of data.

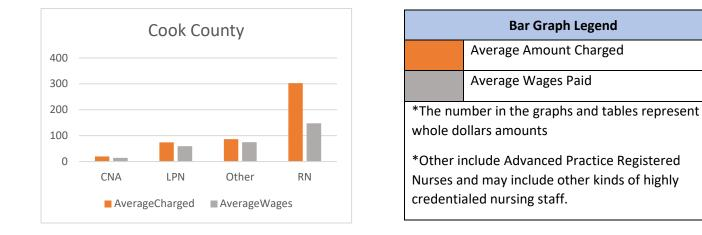


Lincoln Tower Plaza 524 South 2nd Street, Suite 400 Springfield, Illinois 62701 (217) 782-6206 Fax: (217) 782-0596 Michael A Bilandic Building 160 North LaSalle, Suite C-1300 Chicago, Illinois 60601-3150 (312) 793-2800 Fax: (312) 793-5257 Regional Office Building 2309 West Main Street, Suite 115 Marion, Illinois 62959 (618) 993-7090 Fax: (618) 993-7258

Region 1: County: Cook County

 Table 1. Average Amount Charged to Facilities Versus Average Wages Paid to Employees in Region 1

County	CNA		LPN		RN		Other*	
Cook	19.73	14.14	74.28	59.16	302.68	147.92	86.27	74.71

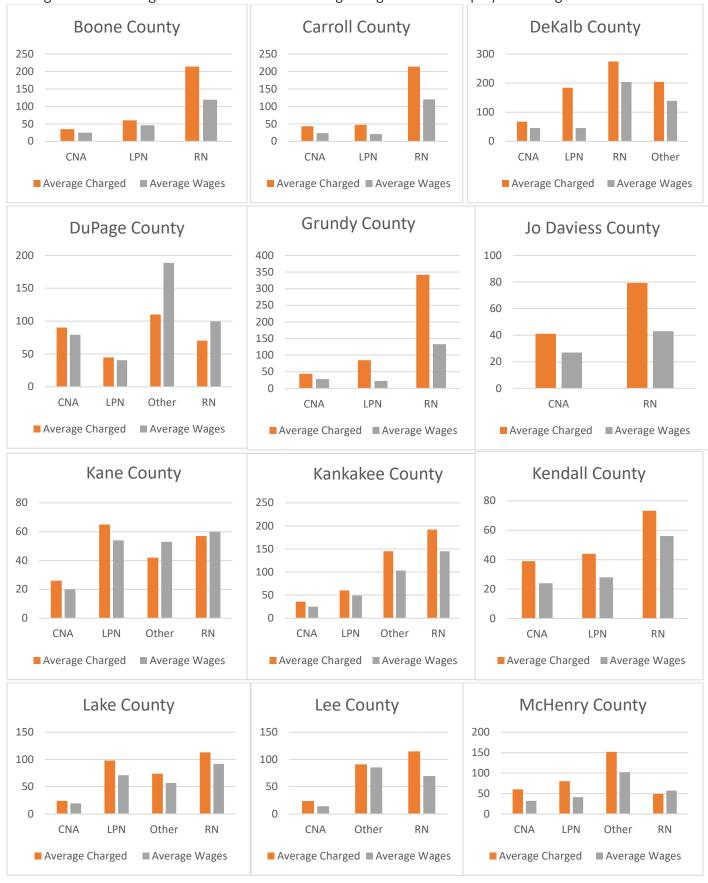


Region 2. Counties: Carrol, Dekalb, DuPage, Grundy, Jo Daviess, Kane, Kankakee, Kendall, Lake, Lee, McHenry, Ogle, Stephenson, Will, and Winnebago.

County	CI	NA	LPN		RN		Other*	
Boone	34.66	25.85	60.76	45.90	214.40	119.73	-	-
Carroll	43.06	23.67	47.15	20.88	74.00	47.00	-	-
Dekalb	67.74	46.27	183.93	136.99	274.60	204.87	139.58	105.18
DuPage	66.46	58.02	31.22	27.66	84.60	84.12	64.87	34.96
Grundy	43.68	28.21	85.47	22.28	342.39	133.54	-	-
Jo Daviess	41.30	26.57	-	-	79.21	42.91	-	-
Kane	26.49	19.73	65.09	54.47	56.71	59.27	42.39	52.92
Kankakee	35.90	25.47	60.39	49.48	192.77	145.29	145.90	103.16
Kendall	38.50	24.29	44.24	27.60	73.61	55.99	-	-
Lake	24.09	19.30	97.72	71.40	113.44	92.26	74.38	57.16
Lee	45.67	24.70	55.04	34.58	99.62	50.90	146.72	71.82
McHenry	59.97	32.00	79.32	41.15	48.82	56.20	152.41	104.64
Ogle	42.04	28.24	141.70	106.02	153.76	97.35	-	-
Stephenson	21.74	17.33	107.02	78.86	121.89	63.68	192.44	105.63
Whiteside	76.18	33.45	93.72	40.23	128.31	89.98	75.78	43.42
Will	19.02	13.59	20.21	13.01	57.97	41.24	109.64	142.05
Winnebago	52.01	31.90	100.22	73.66	147.90	107.44	122.96	103.86

 Table 2. Break Down of the Average Dollar Amount Charged vs. the Average Dollar Amount of Wages Paid in Region 2

Average Amount Charged to Facilities Versus Average Wages Paid to Employees in Region 2





Region 3: Counties: Bureau, Champaign, Fulton, Henderson, Henry, Iroquois, Knox, LaSalle, Livingston, Marshall, Mason, McDonough, McLean, Mercer, Peoria, Rock Island, Tazewell, Vermillion, Warren, Woodford

County	C	NA	LF	PN	R	N	Oth	ner*
Bureau	38.86	26.22	41.97	27.44	43.64	28.82	141.86	116.90
Champaign	79.54	55.69	88.80	55.76	139.35	111.94	119.35	93.37
Fulton	29.89	28.97	49.52	33.21	50.03	45.90	84.71	44.37
Henderson	36.76	23.12	-	-	-	-	-	-
Henry	24.70	13.94	78.20	33.73	103.83	54.05	43.75	31.92
Iroquois	16.40	11.62	44.47	32.80	68.75	63.84	112.06	68.24
Knox	29.19	19.56	76.98	77.93	178.46	104.36	-	-
LaSalle	17.08	12.71	19.68	16.51	80.99	43.99	80.12	56.00
Livingston	53.31	27.01	67.97	31.35	78.16	36.46	98.67	50.28
Marshall	42.85	30.64	33.20	28.73	37.30	53.09	-	-
Mason	39.25	25.23	69.83	39.66	187.77	72.46	-	-
McDonough	40.85	21.51	80.51	36.10	91.78	49.07	121.08	75.79
McLean	34.17	21.42	66.27	71.23	98.26	68.83	113.25	35.65
Mercer	37.85	23.78	66.79	36.69	98.36	32.25	-	-
Peoria	37.31	28.47	48.80	35.53	43.75	26.98	119.45	78.92
Rock Island	26.82	23.46	28.18	25.40	115.63	82.68	169.56	102.79
Tazewell	54.33	39.62	95.70	45.03	128.32	105.61	218.57	210.02
Vermilion	48.81	31.56	62.88	24.38	144.28	250.84	261.95	144.28
Warren	-	-	-	-	145.00	72.85	70.00	16.35
Woodford	85.37	61.78	125.08	85.71	156.06	103.22	237.87	212.69



Average Amount Charged to Facilities Versus Average Wages Paid to Employees in Region 3



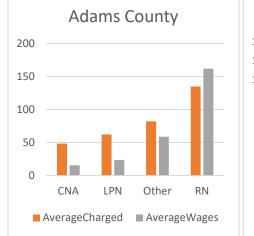
Region 4: Counties: Adams, Brown, Cass, Christian, Coles, DeWitt, Douglas, Effingham, Hancock, Jersey, Logan, Macon, Macoupin, Menard, Montgomery, Morgan, Moultrie, Piatt, Pike, Sangamon, Schuyler, Shelby

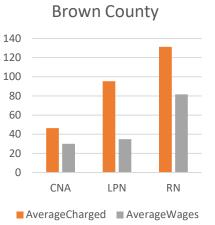
 Table 4:
 Break Down of the Average Dollar Amount Charged vs. the Average Dollar Amount of Wages Paid in Region 4

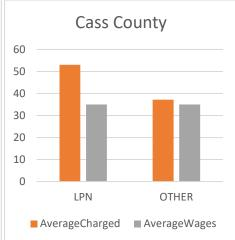
County	CNA		LPN		RN		OTHER	
Adams	48.52	15.39	62.15	23.60	134.82	161.82	82.05	58.76
Brown	46.47	30.01	95.37	34.95	131.23	81.64	-	-
Cass	-	-	53.00	35.00	-	-	37.19	23.60
Christian	39.77	23.21	62.44	22.85	110.56	50.96	40.00	20.00
Coles	52.87	25.06	96.89	55.99	122.82	146.07	204.44	435.56
DeWitt	40.29	13.71	60.02	17.02	88.12	169.03	-	-
Douglas	34.93	27.29	59.21	39.31	73.33	45.53	33.02	20.80

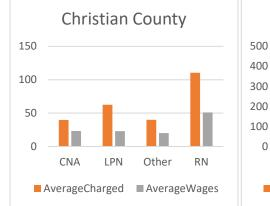
Effingham	44.52	26.31	64.33	18.07	119.90	72.42	97.55	80.74
Hancock	-	-	-	-	123.73	61.65	-	-
Jersey	-	-	-	-	102.65	67.51	89.00	79.90
Logan	74.48	35.83	90.03	70.30	119.32	231.62	-	-
Macon	32.81	23.95	76.00	32.95	351.68	143.63	-	-
Macoupin	33.03	23.03	64.20	32.88	108.87	60.91	-	-
Menard	34.58	19.50	69.38	25.42	75.41	30.13	-	
Montgomery	46.27	14.76	60.16	40.36	93.77	38.33	238.42	138.48
Morgan	32.95	24.55	67.26	30.42	140.30	76.38	120.31	98.11
Moultrie	47.76	18.22	-	-	74.00	45.35	-	-
Piatt	45.95	14.96	-	-	121.33	68.88	129.13	35.50
Pike	-	-	-	-	120.00	114.00	89.65	78.64
Sangamon	20.24	17.24	24.65	16.88	207.92	100.41	110.89	72.02
Schuyler	-	-	-	-	101.58	50.37	95.03	34.29
Shelby	33.93	25.05	57.30	43.98	229.93	663.26	199.52	54.80

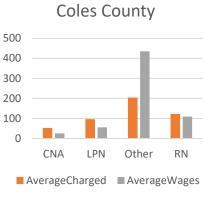
Average Amount Charged to Facilities Versus Average Wages Paid to Employees in Region 4.

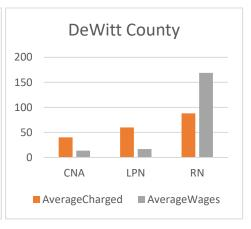




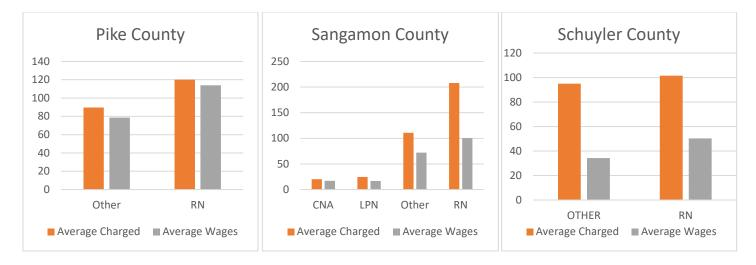












Region 5: **Counties:** Bond, Clinton, Crawford, Fayette, Franklin, Hamilton, Jackson, Jefferson, Johnson, Lawrence, Madison, Marion, Massac, Monroe, Perry, Pulaski, Randolph, Richland, Saline, St. Clair, Union, Washington, White, Williamson,

County	CN	JA	LP	N	R	N	Oth	er*
Bond	-	-	-	-	41.51	34.34	80.50	38.84
Clinton	59.68	34.28	84.38	42.56	122.19	68.43	-	-
Crawford	99.83	53.99	100.57	70.84	243.19	37.60	246.02	736.68
Fayette	53.24	17.90	111.61	52.87	134.76	115.13	90.39	42.90
Franklin	38.24	26.38	-	-	155.13	79.96	-	-
Hamilton	-	-	-	-	111.66	92.22	-	-
Jackson	56.63	31.99	78.88	31.13	87.70	46.27	87.70	46.27
Jefferson	-	-	81.47	27.00	98.71	41.59	214.12	38.28
Johnson	-	-	98.12	42.91	272.05	136.75	146.11	79.40
Lawrence	-	-	88.05	32.25	128.64	65.80	-	-
Madison	20.69	14.65	23.87	17.29	49.66	27.12	243.81	132.23
Marion	35.33	27.93	53.83	42.61	164.49	92.83	-	-
Massac	-	-	-	-	106.38	40.86	60.00	15.00
Monroe	63.33	47.28	65.54	50.77	165.42	122.53	-	-
Perry	55.00	34.00	87.66	45.07	118.94	38.42	-	-
Pulaski	46.41	25.16	60.57	32.81	120.23	70.87	-	-
Randolph	30.16	23.07	121.35	57.58	130.06	73.28	75.69	40.56
Richland	38.87	23.55	82.00	47.07	103.23	124.34	76.03	26.83
Saline	-	-	68.74	41.00	90.95	225.88	111.97	74.40
St. Clair	64.30	48.69	122.56	96.98	58.69	148.40	279.37	217.45
Union	-	-	102.53	51.38	131.49	61.75	-	-
Washington	37.86	21.00	51.95	32.50	117.26	71.55	142.49	104.10
White	-	-	53.00	30.59	52.89	35.00	-	-
Williamson	31.83	21.16	58.71	43.90	107.14	119.12	103.62	29.99

Average Amount Charged to Facilities Versus Average Wages Paid to Employees in Region 5.



